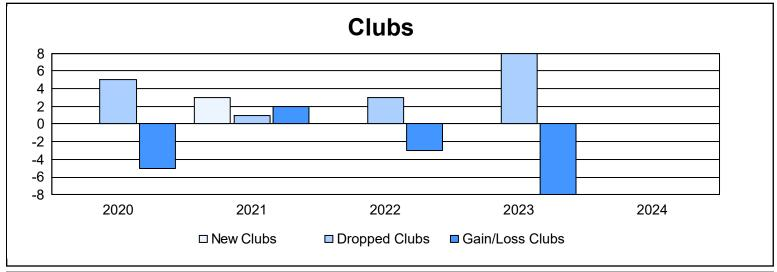
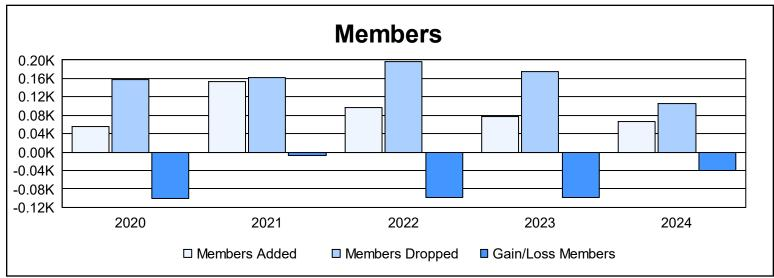
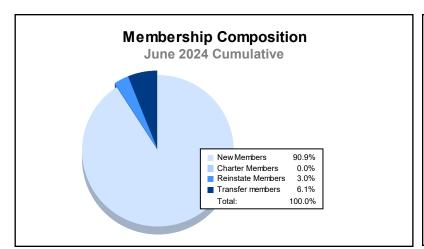
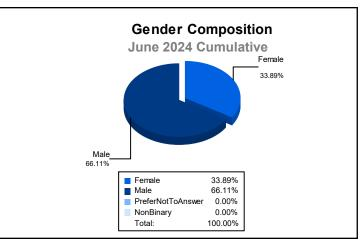
District 18 O As of June 2024 Cumulative

Year	New Clubs	Dropped Clubs	Gain/ Loss Clubs	New Members	Charter Members	Reinstate Members	Transfer Members	Total Member Added	Total Members Dropped	Gain/ Loss Members
2019-2020	0	5	-5	48	0	6	2	56	157	-101
2020-2021	3	1	2	56	73	23	2	154	161	-7
2021-2022	0	3	-3	86	0	8	3	97	196	-99
2022-2023	0	8	-8	65	0	10	2	77	175	-98
2023-2024	0	0	0	60	0	2	4	66	106	-40
Average	1	3	-3	63	15	10	3	90	159	-69









MBR0065 Page 2 of 2 8/14/2024 5:22:51PM